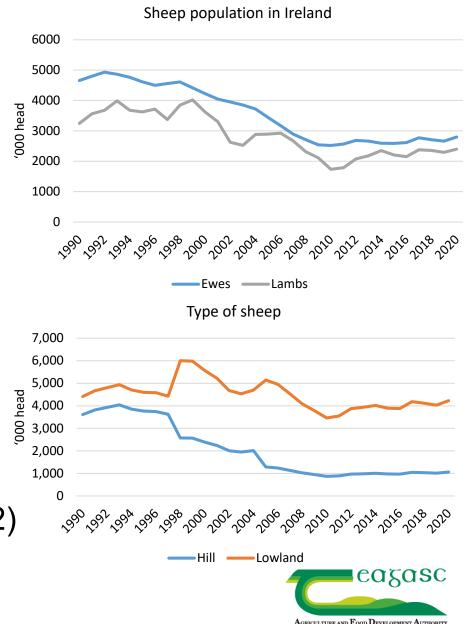
Greenhouse gas emissions from the Irish sheep sector Jonathan Herron, Noirin McHugh, Fiona McGovern 3rd June 2022



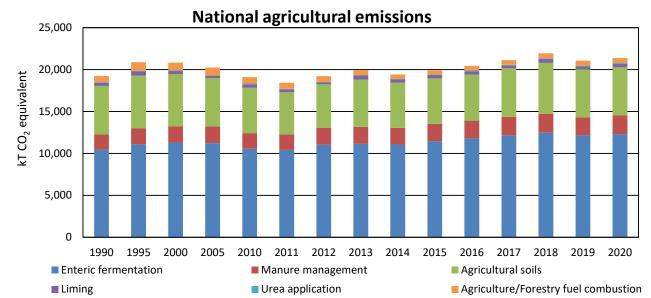
Irish sheep sector

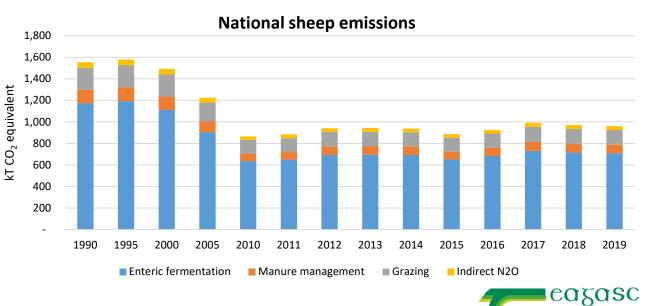
- The Irish sheep sector is largely focused on spring lamb production
- In 2020 there were 2.7 million breeding ewes
 - 80% lowland
 - 20% hill
- 35,505 farms with sheep enterprise (CSO,2022)
 - Average farm size 83 ewes
 - 17,435 specialist sheep farms
- 335% self-sufficient in sheep meat
- Irish sheep meat exports- €420 million (Bord Bia, 2022)
 - +12% vs. 2020
 - France largest market (30.5%)



National GHG emissions - Sheep

- Livestock have been identified as a notable source of GHG emissions
- Agriculture is responsible for 37% of national GHG emissions
- Agricultural sector dominant by cattle related emissions
- Sheep emissions peaked in 1990s.
- Slow increase in sheep related emissions since 2010
- Need to contribute to the mitigation of GHG emissions





Life cycle assessment (LCA)

Includes:

- Emissions released by on-farm processes
- Emissions released during the production of farm inputs

System boundary

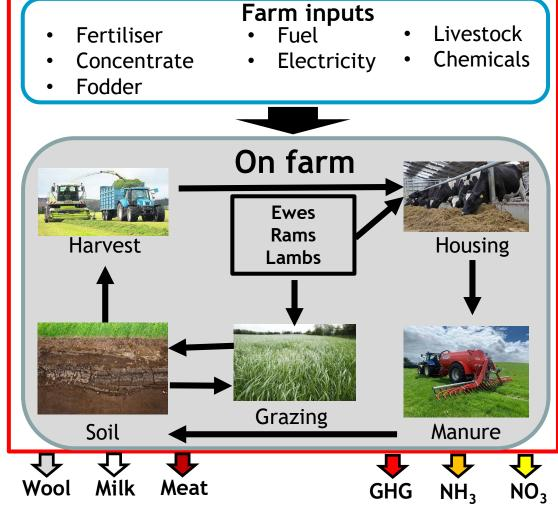
- Cradle-to-farm gate
 - Emissions generated up to the sale of animals.

Global warming potential

- Carbon dioxide 1 kg CO₂-eq
- Methane 28 kgCO_2 -eq
- Nitrous oxide 265 kg \overline{CO}_2 -eq

Output

- Live weight
- Carcass weight
- hectare





System boundary

Average lowland system

System overview

Stocking rate (ewes/ha)	7.7
Nitrogen use (kg N/ha)	73
Lambing period	March
Lambing rate	1.48
Lamb mortality	7.60%
Weaning rate (lambs/ewe)	1.37
Replacement rate (%)	20
Animal performance	
Birth weight	4.8
Weaning weight	30.7
Drafting weight	45.7
Lamb carcass weight	20.4
Drafted by 1st October	57%
Concentrate (kg/ewe)	103





National Average

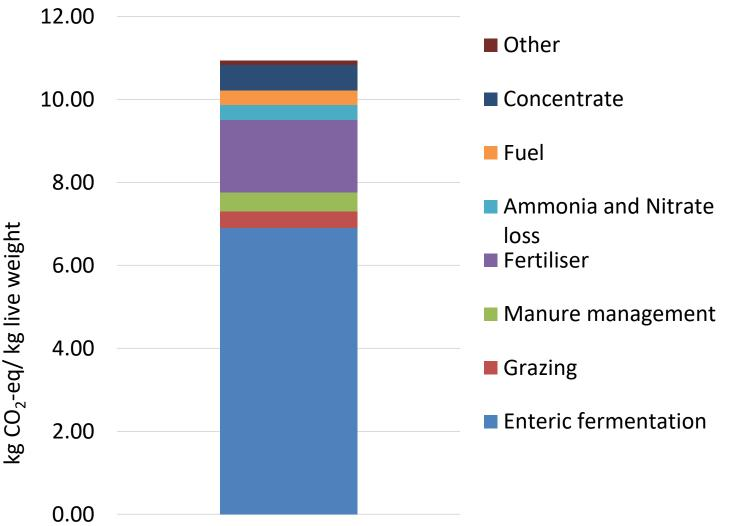
Average GHG intensity

- 10.8 kg CO₂ eq/kg live weight
- 5,759 kg CO₂ eq/hectare

Methane = 64% Methane from enteric fermentation dominant source

Nitrous oxide= 20% Synthetic fertiliser, grazing and manure management

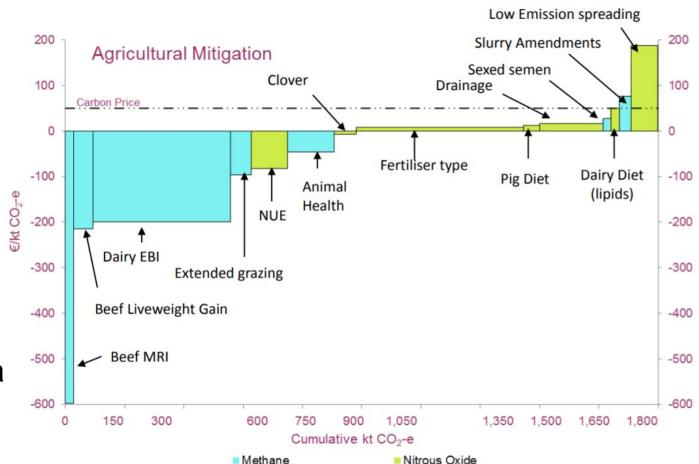
Carbon dioxide = 16% Concentrate feed production and fossil fuel use





Potential mitigation potential

- Improve grassland management
 - Soil fertility
 - Incorporation of white clover into swards
 - Reduce reliance on synthetic nitrogen
 - Reduce need for concentrate
 - Higher daily live weight gain
- Fertiliser type
 - Switching CAN for protected urea reduces N₂O emissions
- Genetic selection
 - Improve the prolificacy of ewes
 - Higher daily live weight gain





Future research required

National Inventory uses IPCC tier one methodology for sheep

- May not be representative of sheep in Ireland
- Does not pick up improvements made in system efficiency

Current LCA methodology uses international default emission factors

- May not be representative
- Need to develop country specific emission factors

Further assessment of he effect of management practices



